100WQ Series

100W single output with constant voltage circuit



- Constant voltage design
- Wide input voltage range
- Protections:

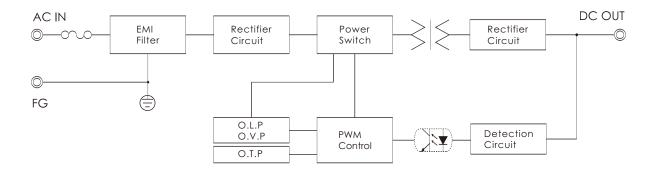
Over load/Over voltage /Short circuit /Over temperature

- IP68 design for outdoor installations
- 100% full load burn-in test
- Suitable for LED lighting and moving sign applications
- Metal case
- Safety standards: EN61347-1,EN61347-2-13
- EMC standards: EN55022,EN61000-3-2,3, EN61204-3
- 3years warranty

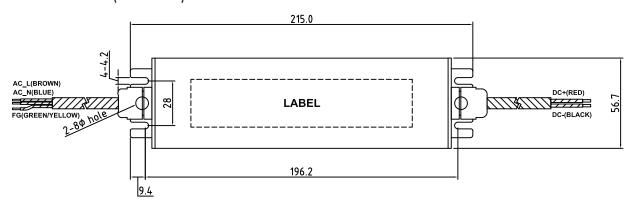
IP68 ₱ ♥ ♥ SELV LPS CB CE


ITEM		UP100\$12WQ	UP100S24WQ
INPUT	VOLTAGE RANGE	AC90~277V	
	FREQUENCY RANGE	47~63Hz	
	EFFICIENCY(typ.)	84%	87%
	AC CURRENT(typ.)	1.80A/115VAC (typ) 1.30A/230VAC(typ)	
	INRUSH CURRENT(typ.)	COLD START 40A/230VAC	
ОИТРИТ	DC VOLTAGE	12V	24V
	RATED CURRENT	8.33A	4.16A
	RATED POWER	100W	
	RIPPLE&NOISE(max.) Note2	170mVp-p	
	VOLTAGE TOLERANCE Note3	±3%	
	LINE REGULATION Note4	±1%	
	LOAD REGULATION Note5	±2%	
	SETUP,RISE TIME(max.)	3000ms,100ms/115VAC 3000ms,100ms/230VAC at full load	
	HOLD UP TIME(typ.)	10ms/115VAC 60ms/230VAC at full load	
PROTEC -TION	SHORT CIRCUIT	Hiccup mode ; recovers automatically after fault condition is removed	
	OVERLOAD	Over 110% of rating; recovers automatically after fault condition is removed	
	OVER VOLTAGE	115~140% of rating	
	OVER TEMPERATURE	$^{12V:95\pm10 extstyle C}_{24V:100\pm10 extstyle C}$ (Temp. Sensor) ; recovers automatically after fault condition is removed	
ISOLA -TION	WITHSTAND VOLTAGE	I/P-O/P:AC3KV, I/P-F.G:AC1.5KV, O/P-F.G:AC0.5KV	
	ISOLATION RESISTANCE	I/P-O/P, I/P-F.G, O/P-F.G:DC500V 100Mohms(At room temp. & humid.)	
ENVIRON -MENT	WORKING TEMP.&HUMID.	-40~+70℃ (Refer to "DERATING CURVE"),20~95%RH	
	STORAGE TEMP.&HUMID.	-40~+75℃,10~95%RH	
	VIBRATION	10~500Hz, 5G 12min./1cycle, period for 72min. each along X, Y, Z axes	
OTHERS	DIMENSION/WEIGHT	215x56.7x41.3mm(L*W*H) / 0.72Kg	
NOTE	 All parameters not specially mentioned are measured at 230Vac input, rated load and 25°C of ambient temperature. Ripple & noise are measured at 20MHz of bandwidth by using a 12" twisted pare-wire terminated with 0.1 uF & 47uF parallel capacitor. Tolerance: includes set up tolrance, line regulation and load regulation. Line regulation is measured from low line to high line at rated load. Load regulation is measured from low 0% to 100% rated load. 		

■ BLOCK DIAGRAM

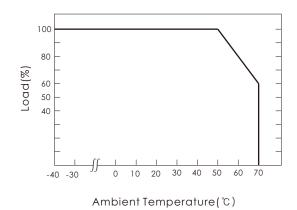


■ DIMENSIONS (unit:mm)





■ DERATING CURVE



■ STATIC CHARACTERISTICS

